

N budgets for beef and sheep grazing systems: The North Wyke Farm Platform

Tom Misselbrook, Alison Carswell, Graham McAuliffe, Taro Takahashi, Laura Cardenas, Michael Lee





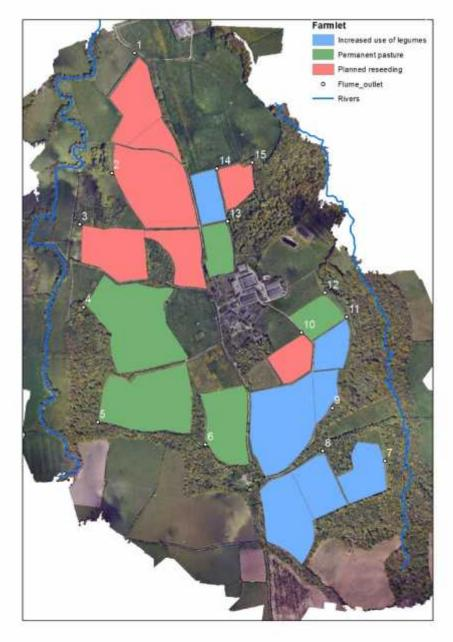
North Wyke

Grassland systems can be designed and managed to deliver optimal sustainable production per unit area, whilst minimising negative impacts on other ecosystem services.

Annual rainfall: 1053 mm Mean annual air temperature: 10.1 C

Our vision is to make the Farm Platform a globally recognised model for systems research in sustainable food and farming.

North Wyke Farm Platform





Permanent grassland

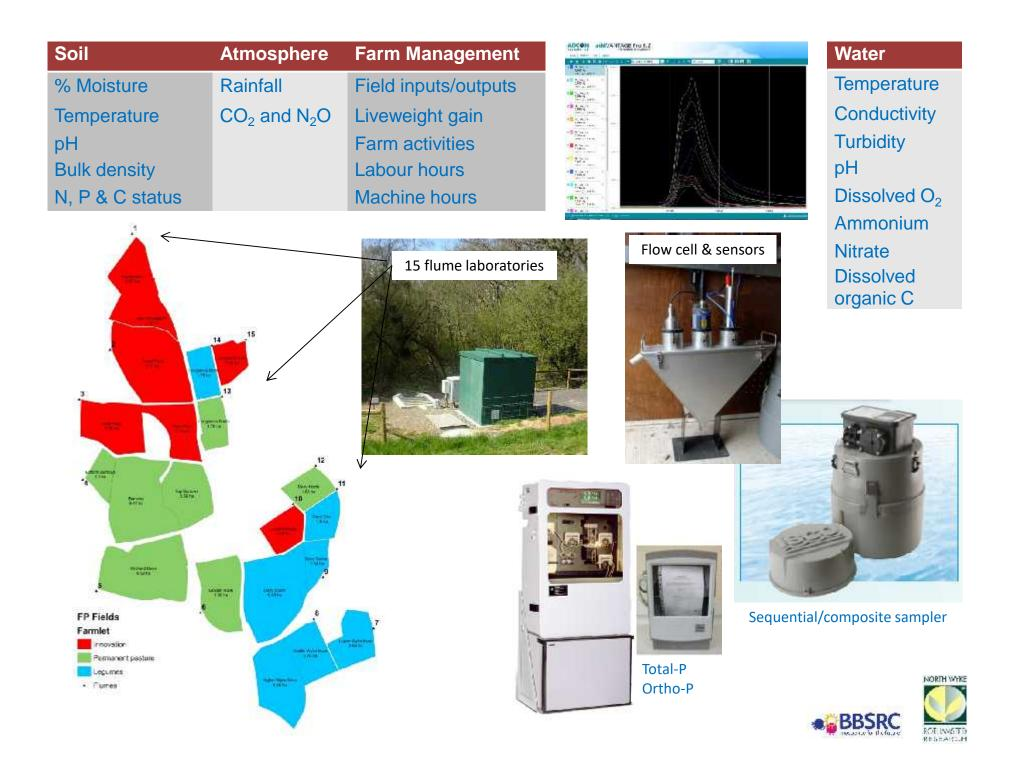




Clover-grass leys

Reseeding with improved grass varieties

Reseeding 2013 - 2015







National Capability

A national capability is a BBSRC-funded resource intended to benefit the scientific community in general. These can be facilities as well as opensource datasets.

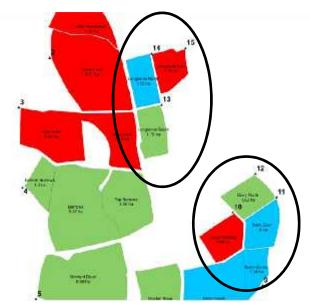


http://www.rothamsted.ac.uk/farmplatform

Orr et al., 2016 European J Soil Science

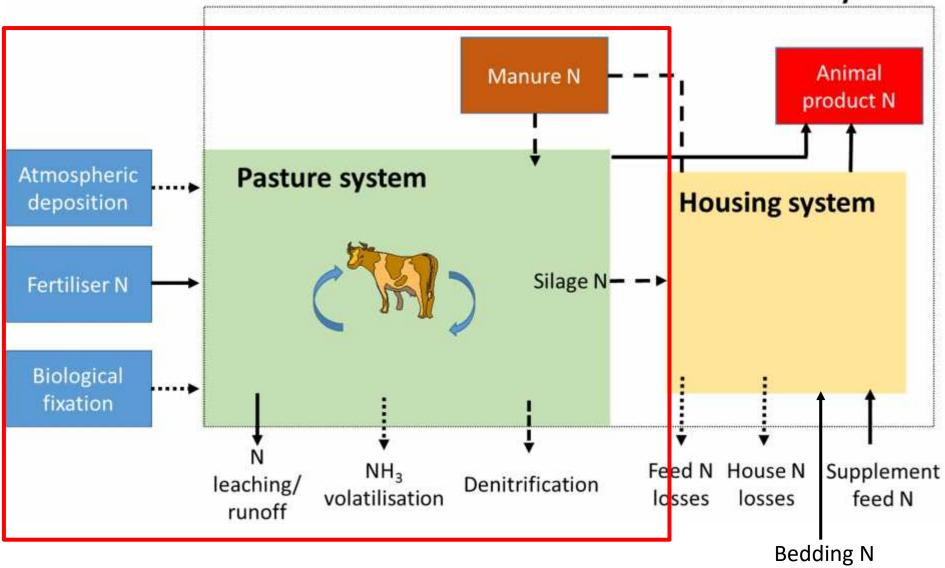
Management

- 25 30 finishing beef cattle per farmlet grazing March/April to October
- Finishing on pasture as far as possible
- 50 75 ewes plus lambs
- Silage conserved for winter housed cattle
- Fields managed as 'triplets'




Nitrogen flows

Whole farm system



N inputs

- Fertiliser as per recommendations for permanent pasture and reseeded grass systems (up to 200 kg N ha⁻¹); zero fertiliser for grass-clover system after establishment
- Farm Yard Manure from housing period
- Atmospheric deposition c. 20 kg ha⁻¹
- N fixation can be 50 250 kg ha⁻¹
 - Assume 100
 - Need measurements



Influence of season, age of sward (proportion of clover)



N outputs

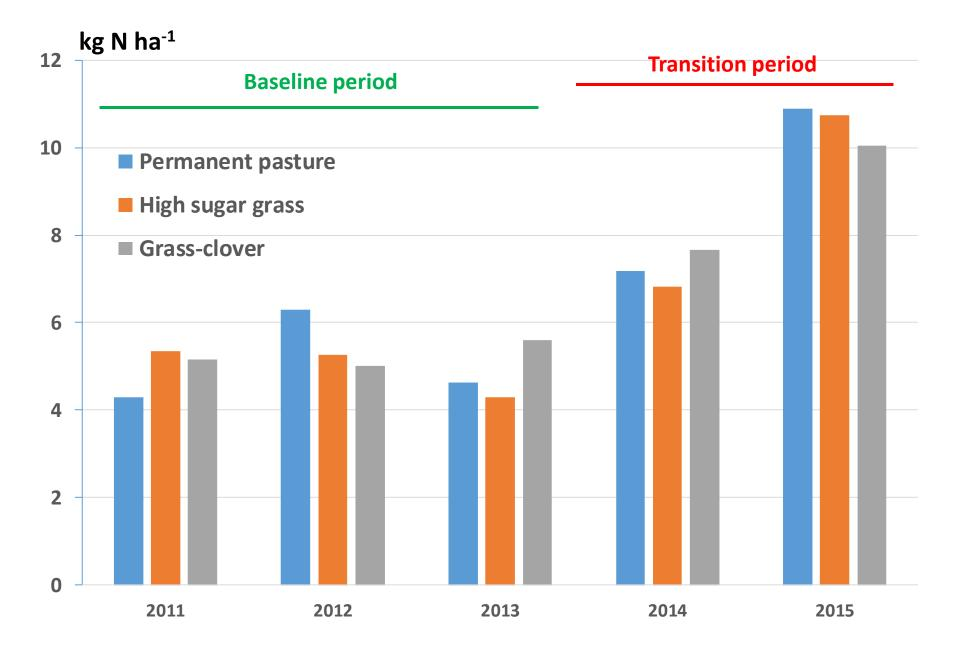
- Cattle LWG: energy balance equations to estimate DMI and N intake; N in LWG = c. 10% N intake
- Sheep LWG
- Silage measured DM yield and N content direct from field



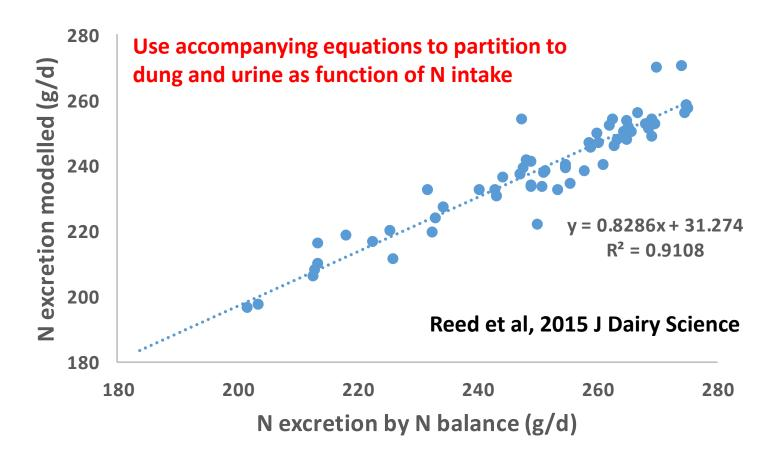




N offtake in cattle and sheep LWG



N recycled via dung and urine



Excretal returns across farmlets:

Dung: 20 – 32 Urine: 26 – 55 kg N ha⁻¹

N losses

Leaching/runoff

Nitrate and ammonium sensors in flumes Need estimate of dissolved organic N, sediment bound N

Denitrification

Based on measured EF for fertiliser, FYM, dung and urine Will model using SPACSYS

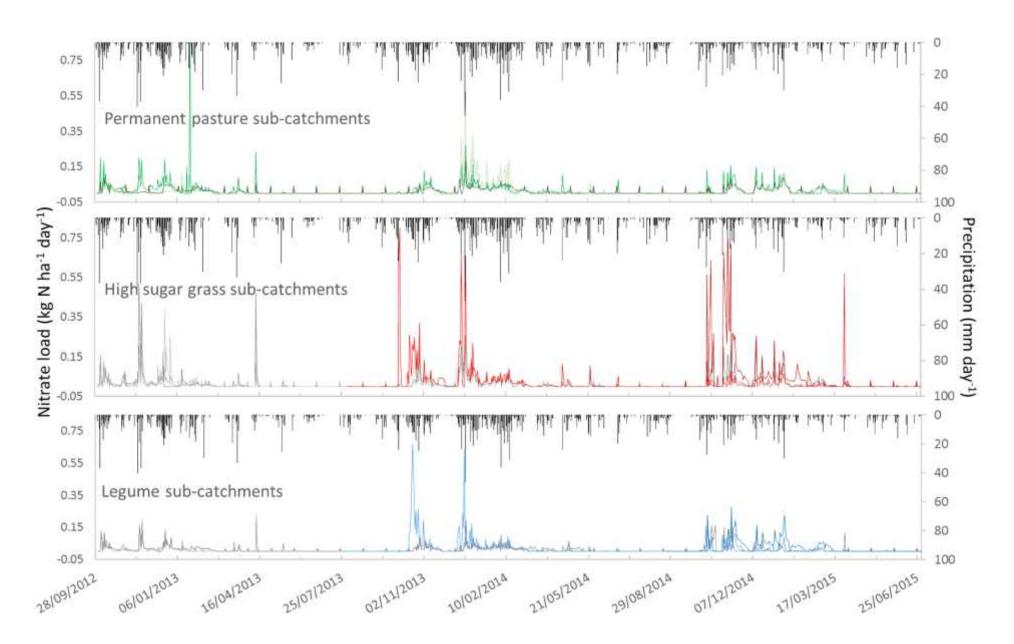
Will measure N₂O from 1 catchment using EC (aerodyne)

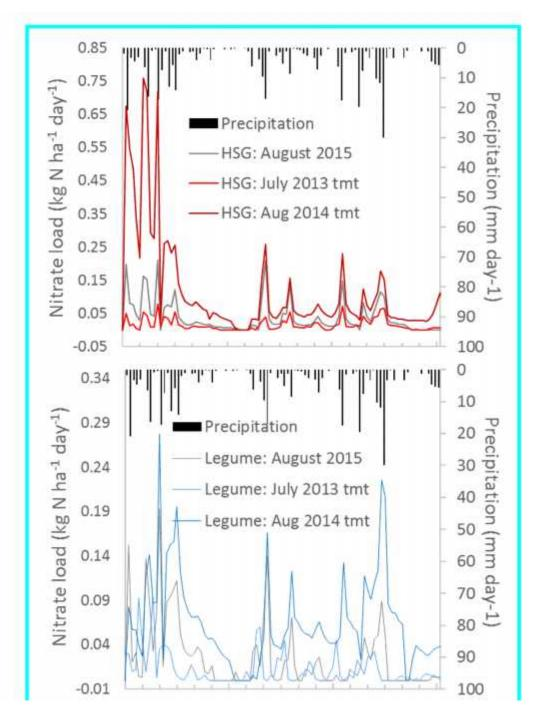




> Ammonia – country-specific EF for fertiliser and urine

Nitrate runoff





Impacts of reseeding

High sugar grass Catchment 8

Grass-clover Catchment 2

System field-level N budgets (kg N ha⁻¹)

	Baseline	РР	HSG	GC
N INPUTS	161	217	196	180
Fertiliser	110	166	138	99
FYM	31	31	38	40
Fate of the organic N?				
N OUTPUTS	61	105	106	104
Beef	4	4	4	4
Lamb	1	2	2	3
Silage	56	99	100	97
N LOSSES	42	52	53	46
Leaching	6	6	11	8
Ammonia	7	8	8	8
Denitrification	30	38	34	30
BALANCE	57	60	37	30

Summary/conclusions

- The North Wyke Farm Platform provides an excellent facility for system-scale studies
- > Little evidence yet of system N budget differences
- > Increased N leaching in reseeding year
- Need to include housed period



Summary/conclusions

Significant 'gap' in the N balance

- Need better data on:
- Denitrification
- Dissolved organic N in runoff/leaching
- N fixation
- > N excretion



Rothamsted Research where knowledge grows

http://www.rothamsted.ac.uk/farmplatform

follow us on **Cupicker** @farmplatform







